CED COMMITTEE AGENDA: 2/21/21

**FILE:** CC 21-040 **ITEM:** (d) 1.



### Memorandum

**TO:** COMMUNITY AND ECONOMIC

DEVELOPMENT COMMITTEE

FROM: Nanci Klein

SUBJECT: TEAM SAN JOSE REPORT ON

**ACTIVITIES** 

**DATE:** February 11, 2021

Approved Date 2/11/2021

### **RECOMMENDATION**

It is recommended that the Committee accept an update on Team San Jose's performance measures and activities for Fiscal Year 2021-2022.

### **BACKGROUND**

Team San Jose (TSJ) is an innovative non-profit organization unifying the San Jose Convention and Visitors Bureau (CVB), hotels, arts, labor, and venues to deliver a high-quality visitor experience. TSJ manages the San Jose McEnery Convention Center, Parkside Hall, and South Hall as well as theater venues including the California Theatre, Center for the Performing Arts, Montgomery Theater, and the San Jose Civic. Per the San José Municipal Code, the City of San José (City) provides 4.5% of the collected 10% Transient Occupancy Tax (TOT) to TSJ to operate the convention and cultural facilities venues and manage the CVB. The TOT is collected from visitors to San José hotels.

### **ANALYSIS**

Per the master agreement between the City and TSJ, semi-annual updates on TSJ's performance on Council-approved target measures are presented to the Community and Economic Development (CED) Committee. To support a greater understanding of TSJ's strategies and activities, TSJ also presents its sales and marketing activities to the Committee. Included in the report is a dashboard of metrics that, while not part of TSJ's performance, provide insight into industry trends and the local environment. The presentation to the Committee will focus on TSJ's major goals and the major Workplan activities to meet them. The Committee will also be updated on the impacts of and response to COVID-19 and last fall's wildfires.

COMMUNITY AND ECONOMIC DEVELOPMENT COMMITTEE

February 11, 2021

**Subject: Team San Jose Report on Activies** 


Page 2

As part of its September 2020 CED Committee update, given the impacts of COVID-19 on the activities of TSJ, the Committee requested that staff and TSJ report back to the Committee on its activities in advance of the regular semi-annual update in the spring. Because the COVID-19 situation is evolving, a current report will be provided at the meeting. TSJ will be expanding upon the attached presentation at the Committee meeting.

/s/ NANCI KLEIN Director of Economic Development

For questions, contact Kerry Adams Hapner, Director of Cultural Affairs, at (408) 793-4333.

Attachment A: Team San José CEDC Update for February 2021





# TEAM SAN JOSE Performance Metrics



Team San Jose Convention Center and Facility Performance Results YTD December 2020

		YTD December 2020           YTD Goal         ½ YTD Goal         ½ Annual Goal         ½ Annual Goal           2,612,439         \$ (2,612,439)         0%         \$ 28,707,785         0%													
	YTD Actual	YTD Goal		<u>Variance</u>	<u> </u>		Annual Goal								
Estimated Direct Visitor Spending	\$ -	\$ 2,612,439	\$	(2,612,439)	0%	\$	28,707,785	0%							
Future Hotel Room Nights Booked (Citywide)	39,312	53,919		(14,607)	73%		119,821	33%							
Theater Occupancy	0%	18%		-18%	0%		77%	0%							
Gross Operating Revenue	\$ 2,715,695	\$ 2,829,762	\$	(114,067)	96%	\$	29,979,365	9%							
Gross Operating Results	\$ (1,324,816)	\$ (2,256,581)	\$	931,765	141%	\$	1,025,126	0%							

95%

-95%

0%

95%

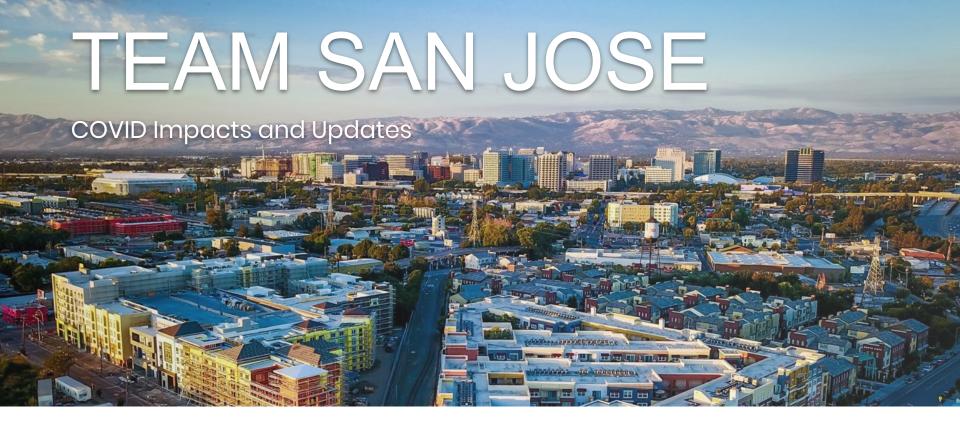
0%

0%

0%

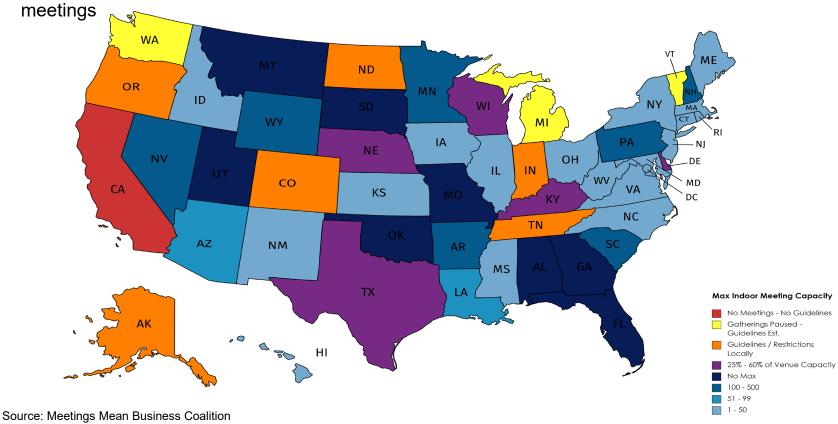
Customer Satisfaction

Response Rate





California is only state with allowing no meetings and with no guidelines for the reintroduction of



# Restrictions on travel / lack of meetings reopening guidelines hamper sales efforts

TSJ continues to work with CalTravel and the California Convention Center Coalition on reopening guidelines with the State

Would need State and County sign-off on orders

With the pandemic still peaking, guidelines have not been issued

Long lead time needed for meetings means that California is at a disadvantage compared to every other state

# HOTEL FORECAST: Updated Revenue Projections

# Adjusted hotel forecast decreases expected TOT Revenues

TOT forecast was set based on research conducted in May by Tourism Economics

Update to forecast occurred in November and decreased initial hotel revenue projections for FY 2020-21 by 38%

	Jul		Aug		Sep		Oct		Nov		Dec		Mid	Year	Jan		Feb		Mar		Apr		May	1	Jun		Yea	ar End
May Budget Proj	\$	11.4	\$	13.5	\$	14.8	\$	16.6	\$	14.5	\$	12.7	\$	83.5	\$	18.1	\$	19.7	\$	24.4	\$	22.1	\$	27.5	\$	30.1	\$	225.3
Nov Budget Proj	\$	10.2	\$	13.1	\$	12.5	\$	12.0	\$	8.7	\$	5.9	\$	62.4	\$	7.3	\$	7.4	\$	10.4	\$	11.6	\$	17.5	\$	22.1	\$	138.6
Actuals	\$	10.2	\$	13.1	\$	12.5	\$	12.0	\$	10.0	\$	8.8	\$	66.6														

Third forecast is being conducted February 2021

# OPERATIONS UPDATE: Meal Services, Homeless Shelter and Vaccination Site

### **OPERATIONS UPDATE**

### **South Hall**

- Extended City use through April 2021
- Consistent 280 beds occupied nightly

### **Food Preparation**

- Close to 700k meals to date
- 1 of 3 organizations awarded the contract extension for meals in the City beginning Feb 1
- However, we have seen a decrease in our weekly meals from 22k to 10k per week under the new contract

### **Vaccination Site**

- Worked with City to put forward plan for McEnery Convention Center to be used as vaccination site
- The County is considering along with several other sites

# TEAM SAN JOSE **Group Sales**

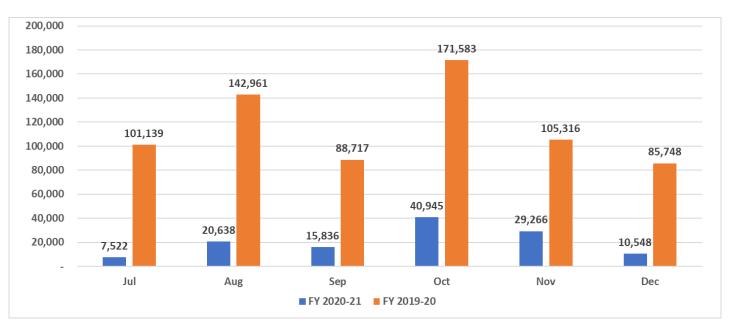


### January 2021 Results

- MTD and YTD bookings
  - January 97% (8,597 RNs v 8,836 RN goal)
  - FYTD 75% (47,559 RNs v 62,755 RN goal)
- MTD and YTD lead volume
  - January 26 v 103 LY (-75%) \*highest since COVID
  - FYTD 113 v 720 LY (-84%)

### Dramatic decrease in lead volumes over 1st 6 months

New Lead Room Nights for All Future Years (by month): FY 2020-21 vs FY 2019-20




### **Group Sales Update**

### **Latest Customer Trends**

- Still very slow to sign contracts
- Downsizing 2021 Fall programs (Zoom, ARM)
- We are trying to capture virtual and hybrid programs-higher engagement with LMG

### Proactive Solicitation Plan and Highlights

- Seeking to diversify market segmentation
- 56 new customer connections
- 8 fully qualified
- Most exciting active leads= 10,000 RNs for Jan 2022\* and 17,000 RNs for July 2023





# PAID MEDIA: Objectives, Strategy & Tactics

### Pivot to All-Leisure When Health Order Allows

### Strategy

Given the current state of meetings and the uncertainty that remains in the coming months as a result of the global pandemic, paid media strategy will pivot focus to reaching leisure travelers only, targeting in-state markets. Paid media tactics will align with evolving leisure traveler consumption habits to ensure San Jose is top of mind as consumers look to travel again. By cultivating relationships with local artists and community, the destination will be authentically and uniquely portrayed in assets.

### **Tactics**

- Engage in-destination partners (hotels, restaurants, attractions) to cross-promote
- Focus on media vendors that can deliver hotel bookings (i.e Expedia)
- Target travelers who have shown a digital intent to travel
- Partner with Visit California for key co-op opportunities
- Leverage influencers to raise awareness of travel to San Jose and collect up-to-date visual assets
- Feature curated itineraries that showcase the cultural fabric of the destination

### **Estimated Projected Results**

- Reach: 208M
- Est. Hotel Revenue: \$37.1M
- Est. Return on Ad Spend (ROAS): 38.1

2021 California Visitors Guide - by artist Angie Chua of bobo designs



# OWNED MEDIA:

Website, Email, Social

### Website

- Serve as a source of information regarding travel and local/state hospitality regulations in the changing pandemic landscape
- Champion virtual and sociallydistanced events and things to do, supporting local community and organizations
- Top markets visiting the website: The Bay Area, Los Angeles, Sacramento, Fresno, Monterrey, Chicago, Dallas, New York, San Diego
- The "Things to Do" page garnered 17,992 users Sept-Dec, 15,580 of which arrived via organic search only



more important now than ever before. Pledge your solidarity to shop local, eat local and love local.

### SAN JOSE'S HOLIDAY SPIRIT IS ABUZZ



Love begins at home. Love begins in San Jose.

lose as Top Christmas City in the

With Christmas in the Park, Winchester Mystery House, and the Fairmont San lose in our destination.



Every dollar you spend in San Jose

stavs in San lose. Show your #sanjoselove by supporting gifts from small businesses!



Support local entrepreneurs. creatives and non-profits with gifts that contribute to San lose's future



#### Visit California Responsible Travel Code Respect is the key to keeping each

other safe and all of California protected, today and tomorro



San lose, let's take care of each other. Whether a local explorer or on vacation, please travel safely. San lose's future relies on all of us to express our #sar

As of November 17, Santa Clara County officially moved into the PURPLE TIER of the State of California COVID-19 recovery blueprint. Please be aware that these levels are subject to rapid change and that moving forward is contingent upon our collaborative efforts to ensure safety for all.

FACE COVERINGS REQUIRED

SAFE TRAVELS, SAN JOSE

shops, museums, and restaurants. San Jose's future also depends on our individual accountability — stay safe, wear a mask and keep San Jose cleari

Please mask up, stay 6 feet apart and take care of each other

**Health & Sanitation Protocols** Vetted by the Worldwide Cleaning Industry

safety of all guests



social etiquette aimed at encouraging respect between



### **Email**

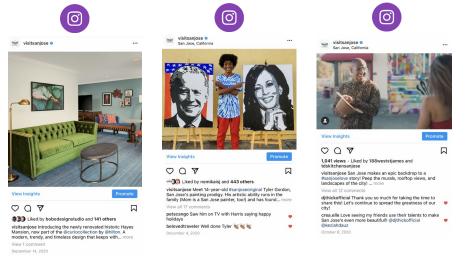
- Deployed 16 campaigns to more than 750k email subscribers
- Developed content in support of local happenings including:
  - Virtual Winchester House
  - 3Below Theaters
  - Silicon Valley African Art Festival
  - Sacred Heart
  - School of Visual Philosophy
  - Dia De Los Muertos
  - Xmas in the Park
  - Mosaic
  - Holiday Nights
- Increased email database by adding 2,083 subscribers from September - December

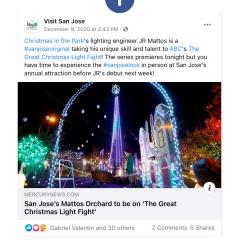




### Social

- Continued to evolve #sanjoselove campaign to messages of community support and shopping local
  - Community virtual event promotion
  - Local artists highlights
  - Holidays in San Jose Shop local and holiday light activations
  - Content creator spotlights featuring work of locals who were expressing their #sanjoselove for the destination
- Increased total followers by 2% with the largest jump on Instagram at 7.5% growth September - December







## **EARNED MEDIA:**

Public Relations

### PR Highlights

- Placed 43 stories in national and local publications and outlets
  - Reach 77M
  - Ad Value \$376K
- Major themes in pitches involved al fresco dining, unique San Jose people and places, and meetings industry news and insights
- Continued to be a resource to local media on stories and interviews on South Bay coverage to promote San Jose as a destination

### Ios Angeles Times

Micro weddings can save you money as hotels and resorts trim prices Reach 11.6M Online | Ad Value \$21,800

### **Traveler**

30 Best Places to Spend Christmas: The World's Most Festive Cities

Reach 1.3M Online | Ad Value \$2,500



Four Fresh Ways to Lean in to Winter
Reach 962,011 Print | Ad Value \$50,000

### BUSINESS INSIDER

California hotels and communities are hosting people's pets and offering free or discounted housing to help those impacted by wildfires

Reach 28M Online | Ad Value \$53,600

# THANK YOU