Climate Smart San José Semi-Annual Update November 17, 2020

Presented by Kerrie Romanow, Director - Environmental Services Department Ken Davies, Deputy Director – Environmental Services Department Ramses Madou, Division Manager – Department of Transportation



CLIMATE SMART SAN JOSE

A People-Centered Plan for a Low-Carbon City



- Background
- Community Engagement
- Workplan Update

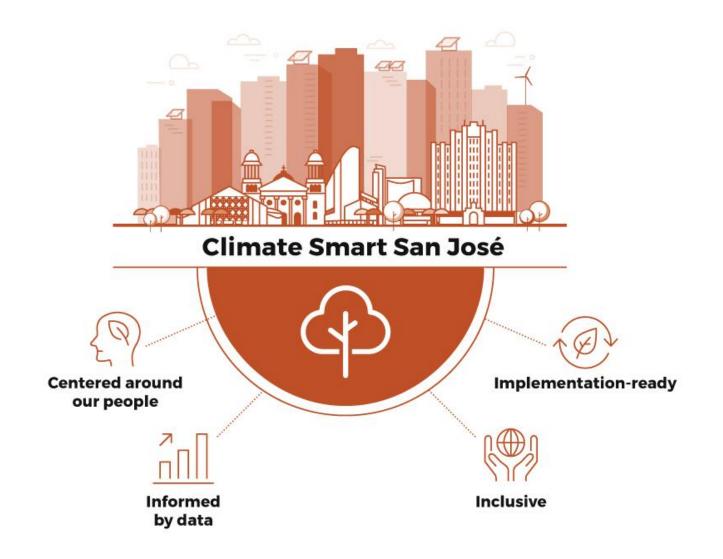
Background



www.ClimateSmartSJ.org

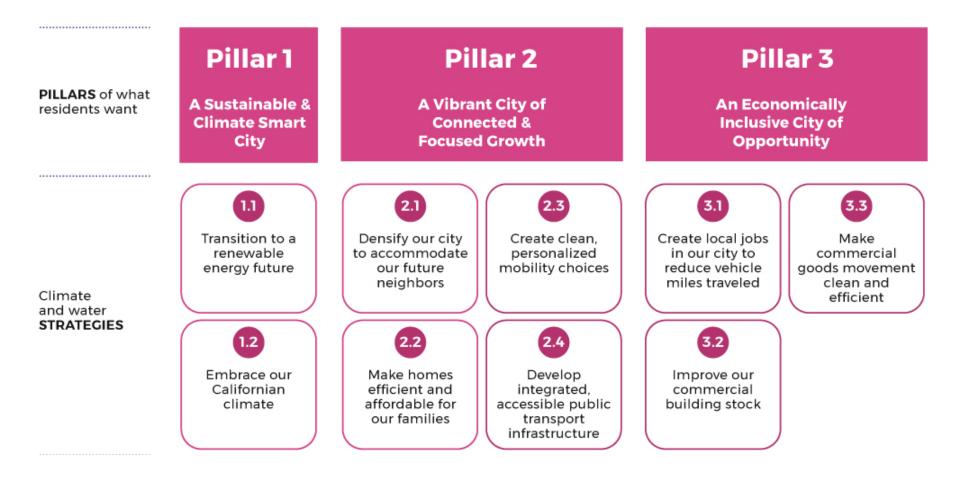
Key Framing for Climate Smart San José

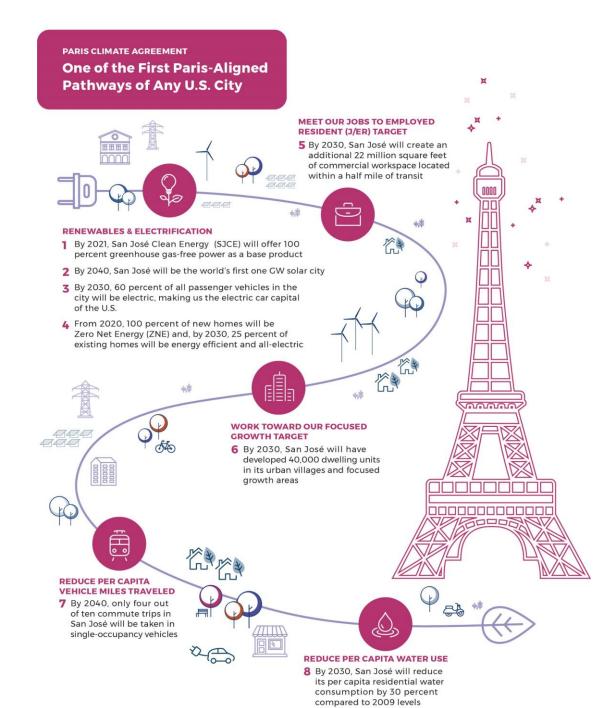
A People-Centered Plan for a Low-Carbon City



Climate Smart San José

Nine Strategies & Three Pillars





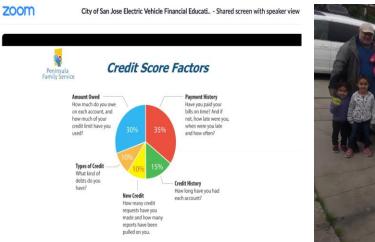
Community Engagement



www.ClimateSmartSJ.org

Virtual Community Engagement







CLIMATE SMART CHALLENGE VIRTUAL HOUSE PARTIES

Educating on Climate Actions and Cost Savings

ELECTRIC VEHICLE FINANCIAL COUNSELING

Offered in three languages

DISCOUNTS AND FREE ADVICE = HAPPY EV FAMILIES

Electric Vehicles cost less to operate

Meet our Climate Smart Champions!



www.ClimateSmartSJ.org

Workplan Update



www.ClimateSmartSJ.org

Workplan Update – Climate Smart Pillar 1: *A Sustainable & Climate Smart City*

Policy/Programs Highlights CALeVIP - EV Charging Infrastructure

- Building Electrification & Natural Gas Prohibition
- Natural and Working Lands Element
- Zero Waste Element
- 2018 Municipal GHG Inventory

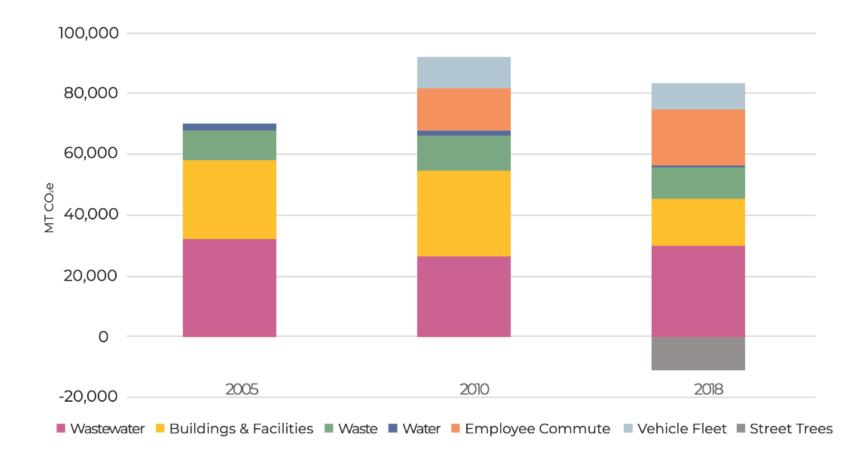
2020 SPUR Impact Awards: Building Reach Code Team Helps San José Go Carbon Neutral

March 20, 2020



Left to Right: Julie Benabente, Ken Davies, Ron Davis, James Son

2018 Municipal GHG Inventory



Workplan Update – Climate Smart Pillar 2:

A Vibrant City of Connected & Focused Growth

Policy/Programs Highlights


- Transportation Access & Mobility Plan
- Parking Policy
- Drive Electric San José
- Drive Forward EV Financial Counseling
- EV Charge Points



San José's Better Bike Plan 2025 sets an ambitious goal

500 MILES of all ages & abilities bikeways, including:

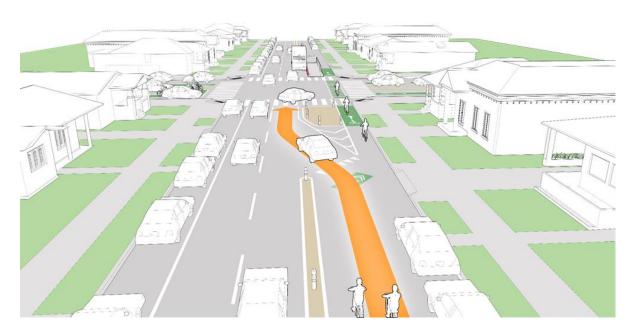
- » 37 miles of new multi-use paths (Class I)
- » 79 miles of new separated bike lanes (Class IV)
- » 293 miles of existing bike lanes upgraded with separation (Class IV)
- » 101 miles of bike boulevards (Class III)




Innovative Bikeway Implementation

In 2020/21, major street design changes for:


- 10th & 11th Streets
- Fruitdale Avenue
- Naglee Avenue
- San Antonio Street
- Senter Road
- McLaughlin Avenue



Graphic Representation of 10th & 11th Streets with frontage bikeway (NACTO)



Bringing bold transportation goals to life: the Access & Mobility Plan San José's Access & Mobility Plan is the implementation plan for the City's ambitious targets to increase walking, biking, transit use, safety, and reduce road deaths



Mode shift
Vision Zero
Equity + affordability
Ending automobile dependence
Environmental sustainability
Connecting our neighborhoods
Streets for Good Life 2.0
Transportation technology
Providing for economic growth

Climate Smart set out ambitious mode shift goals. Here's how we get there.



How do we achieve real mode shift?

- Strategies that work in diverse parts of San José
- Data collection and analysis that allow us to evolve over time
- Organization set up to meet the challenge
- Walk the talk expand telework & consider a City TDM manager

How do we build support?

- Now collecting feedback on the plan on social media through *MoveSanJosé!*
- Formed Equity Council made up of citywide CBOs

We have launched and relaunched our electric vehicle programs



Drive Electric San José

- Seven EV models @ 5 local dealerships
- Save up to \$3,000!
 - Save up to \$13,000 when you stack discounts
- Now through October 31, 2020

FREE EV financial counseling for low- & moderateincome households

- Monthly virtual workshops
- English, Spanish, and Vietnamese

Help us spread the word!

Workplan Update – Climate Smart Pillar 3: An Economically Inclusive City of Opportunity

Policy/Programs Highlights

- Climate Smart Challenge in 3 languages
- USDN Equity, Diversity, & Inclusion Fellowship Program
- Urban Heat Island Mapping

Take the challenge at: https://climatesmartsjchallenge.org/



Climate Smart Challenge – Web Platform



nese actions will make a b	ig impact.									Load mo
6	+			THE PARTY OF			+			Ì
Buy or Lease an Ele Vehicle	Install Electric Heat Pump Heater			Offset Air Travel			Install Electric Heat Pump Water Heater			
	Go heat pump for a big impact!			If you need to fly, offset with clean energy on the ground			Go heat pump for a big impact!			
Ditch the gas pump for BIG saving	ngs	Carrier and Provide Provide Provide			the ground					

Quick Hits 31

Make a difference right now. These actions will take less than 30 minutes to complete.

Load more

	/00			1	•			+				
Dry Wisely			Adjust Thermostat			Be Heat	Wise		Stay Cool			
Follow a few drying tips and tricks and save			Rock a sweater & chill			Let the sun sh	ine in and save		Turn on the fan, close the shades and stay cool			
🗙 Easy	120	\$ 60	\star Easy	300	\$ 30	★ Easy	340	\$ 30	★ Easy	60	\$ 30	

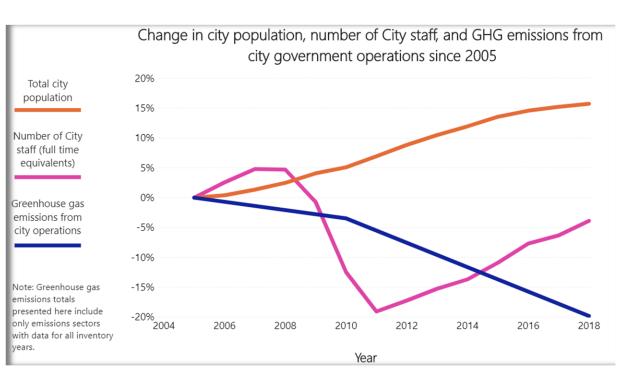
Workplan Update – Resources & Performance Tracking

- Staffing
- Funding ACCC Extended to 2021!
- Dashboard

CITY OF SAN JOSE


2018 Inventory of Government Operations Greenhouse Gas Emissions





ACEEE & CDP Recognition!

- Top Ten ACEEE Ranking for the first time!
- Moved from 11th up to 9th
- All 3 major Bay Area Cities in top 10
- Now also a Carbon Disclosure Project "A List" City!







www.ClimateSmartSJ.org

Kerrie Romanow, Director - Environmental Services Department Ken Davies, Deputy Director –Environmental Services Department Ramses Madou, Division Manager – Department of Transportation