Today's Agenda

- (d) 1 Smart City Roadmap Update
- (d) 2 San José Food Distribution Update
- (d) 3 Drive to Digital from Pandemic Response

Smart Cities and Service Improvements Committee August 6, 2020

Kip Harkness, Deputy City Manager Rajani Nair, Assistant to the City Manager

(d) 1 – Smart City Roadmap Update

Smart Cities and Service Improvements Committee August 6, 2020

Rajani Nair, Assistant to the City Manager, Civic Innovation

| User-Friendly Government | Development Services Transformation | Privacy Strategy | My San Jose | Digital Services Strategy | Data Strategy | Start Up in Residence (STIR) program | | Р |
|-----------------------------|---|--|---|--|--|--|--|--|
| Smart Mobility | Autonomous Vehicle – First and Last Mile | Transportation Events Tracking (E- tracker) | Verizon Traffic Data Services Pilot | Access and Mobility Plan | Micro-mobility sidewalk and data pilots | | | |
| Smart Infrastructure | Small Cell Permitting Deployment and Process Improvements | LED Smart Controllers | loT Reference Architecture | Building Energy Usage Monitoring | Facebook Terragraph Wi-Fi | AT&T Community Wi- Fi at Community Centers/Parks | | |
| Safe City | Safe City Strategy | FirstNet Deployment | Silicon Valley Regional Communi- cation System | 911/311 Transition | Fire Station Alerting System | EOC Damage Assessment GIS tools and capabilities | Verizon Intersection Safety Analytics | Smart Digital Infrastructure Nodes – AT&T pilot |
| IT Roadmap | Cybersecurity Work Plan | IT Infrastructure Modernization | City Open Data Environment | Business Tax System | Advanced Cybersecurity Products and Service RFP | Business Process Automation | Tech Deployment Improvements | |
| Equity | Digital Inclusion Program Fund | Community Wi- Fi Strategy | Rent Registry (Apartment Rent Ordinance) | Access Eastside | DAHLIA Affordable Housing Portal | AT&T Tech for Good Pilot | Verizon STEM | |
| Climate Smart | Electric Mobility Strategy & Roadmap | Greenhouse Climate Smart Engagement | Residential Housing Natural Gas Elimination Roadmap | | | | | - |

Prioritized Smart City Roadmap 2.0 February 2020

Higher -

Relative Priority of Projects

→ Lower

Legend | Project Status

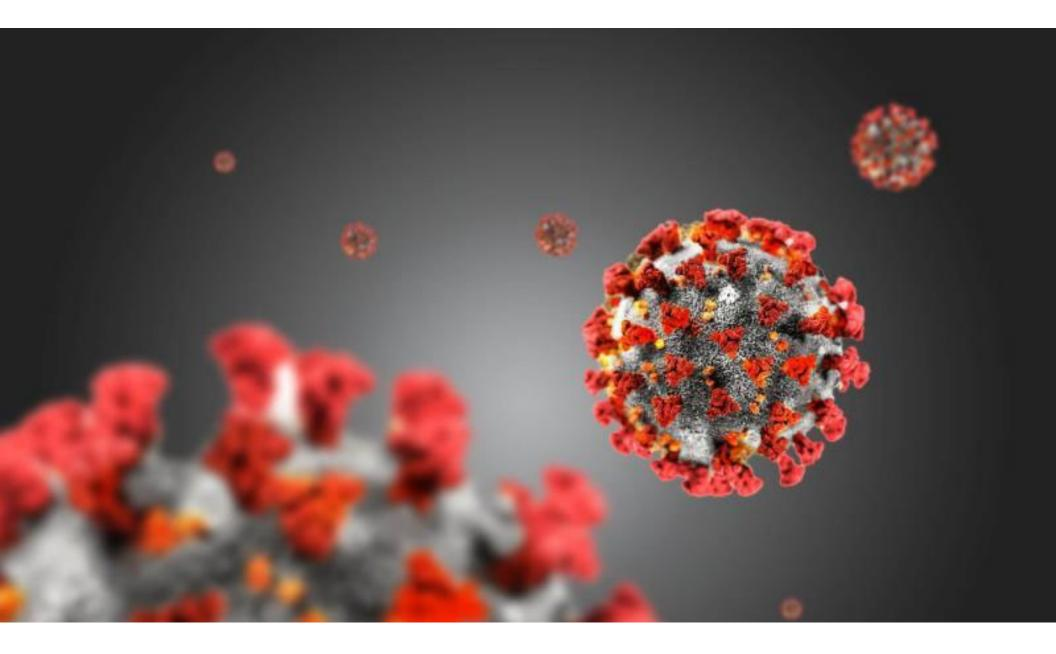
Issues with Schedule, Budget, or Scope At Risk, Corrective Actions Needed


On Track

On Hold

SMALL WONDERS/UNLEASH YOUR GEEK – FEBRUARY 2020

| Theme | Operational Efficiency | Community Benefit/Unleash Your Geek | |
|----------------------|---|---|---------------------------------------|
| User-Friendly | | Multilingual Tools for Emergency Management | |
| Government | | Real-Time Interpretation Tools for Limited and non- English Speaking Residents | |
| Smart Mobility | Transportation Data Platform | | |
| | Traffic Signal Optimization | | |
| Smart Infrastructure | | | Legend Project Status |
| Safe City | | Unmanned Aerial System (UAS) for Emergency Response | On Track Issues with Schedule, |
| Equity | Housing Voucher Tenant Discrimination Detection and Reporting | | At Risk, Corrective Actions Needed |
| Climate Smart | | Multilingual Technology for Recycling Behavior Change | On Hold |





1. Brainstorm

Build a refined list of existing Big Rock, Small Wonders and ITD Roadmap Projects to be reprioritized. 2. Attributes


Understand how we assess community value, opportunity enablement / risk mitigation, time criticality, and job duration

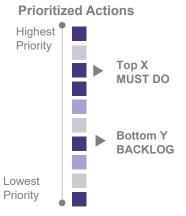
3. Scoring

Collectively score each project across the four attributes: community value, opportunity enablement / risk mitigation, time criticality, and job duration

4. Prioritization

Establish relative prioritization of collective projects based on the results of scoring (using WSJF). Debate and refine, and determine path forward.






7

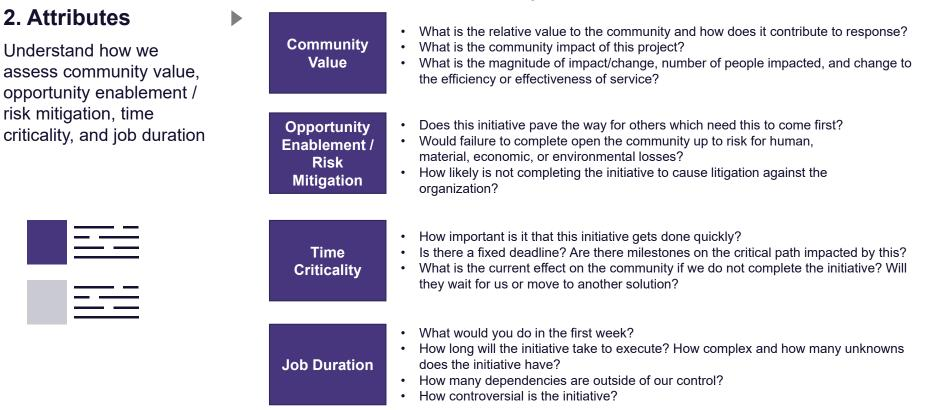
1. Brainstorm

Build a refined list of existing Big Rock, Small Wonders and ITD Roadmap Projects to be reprioritized.



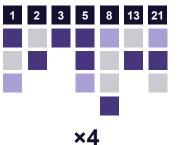


Attributes and Descriptions



3. Scoring

Collectively score each project across the four attributes: community value, opportunity enablement / risk mitigation, time criticality, and job duration



| each our ity value, ment / uration | Community Value | 1 20 km Disprese More More More More More | 2 31. Community, 10. R 50. dis 50. dis | Strategy 25. City Oper Data | Controllers 26. Business Tex System 30. Digital Inclusion Program Fund 48. Transportation Data Platform 49. Cybersecurity | Community Conservitives 18. FirstNet Deploymen 24. IT Infrestructure Modernization 28. Business Process Automation 38. Mattingut Company Management | 4 Services Trensformer At 30 Access Interest Detrin Popular and A 32, Access Eastside | Englay Englay 1. Small 4 1. Small 4 Permittin Deployments 1. Small 4 Deployments 1. Smal | e and ee L Cell Q S | y Enal t/ Risk Mitig Ders filts & Mitig Ders filts & Mitig | gation | 1 St. Safe Cay Seategy | 2 B1 Community With Stempy | 3 13. See and March 2010 14. See and 14. | 5 City Op Date Environment Services 2 LeES bit Controllers 3. San Jon 311 45. Weath and the oppy Paralli Services 3. San Jon 311 45. Weath and the oppy Paralli Services 5. Controllers 5. | Normania Normania< | 4 Infrastruc Modernic 198 Pist 26. Busis ren 26. Busis ren 26. Busis ren 26. Busis ren 26. Busis ren 26. Busis ren 26. Busis Pisce Min 10 Pisce Service 10 Discourse Service 10 Discourse 10 Disc | E 2. Chure Statum Intern Statum INent Cyb mess 3 2 term Program Intern Statum Intern Statu | 21 Nhracy Jakey Areacuity 3 Option 3 Option 2 Op |
|--|--|--|--|-----------------------------------|---|---|---|--|--|--|----------------|------------------------------|---|--|---|--|--|--|--|
| 1 | Time Criticalit Store is being the store is the store of the store is the store is the store is the store store is the store is the store is a store store is the store is the store is a store is the store is a store is a store is the store is a store is a store is a store is a store is a store is a store is a store is a store is a store is a store is a store is a store is | Fact this guickly? Skor? effect on danot on? Will | Penal 25. City Open Data | í | 3 20.500 Delayers 20.401 20.5000 20.500 20.500 20.500 20.500 20.500 20.500 20.500 20.500 20.500 20.500 20.500 20.500 20.500 20.500 20.500 20.500 20.500 20.500 20.50000 20.5000 20.50000 20.5000 20.50000000000 | 5 12. LED Sneet Controlling Sentergy 18 Unear Advances Sentergy 5. Data Strategy | 8 2. Privecy Strategy 3. San Jose 311 48. Woste Original Strategy Person | 13 Consideration Services Tendenation Presence Destroyment Destroyment 26. Business Process Automation 49. Secure Work | 21 Constant Co | | Job Duratio | totative series are cutty | egic Plan P Wilding Kologe Horing 21 Au 32 E | Emerge A experiment Converses, No 10 mers and exercises and process p | 3 2. ED Smart Controlers 24. IT with astructure doctmost and many of the structure of the structure and beneyus Parate Energy Parate Structure and beneyus Parate Energy Parate Structure and beneyus Parate Structure and beneyus Parate Structure and beneyus Parate Structure and beneyus Parate Structure and beneyus Parate Structure Struc | 5 18. FirstNet Deployment 23. Chy Open Date Control 13. San Jose 311 3. San Jose 311 3. San Jose 4. San Parkan San Pa | 8 1. Development forevoor foo | 13 49. Secur Viork | 21 St. Sale Ch. Strategy |

4. Prioritization

Establish relative prioritization of collective projects based on the results of scoring (using WSJF). Debate and refine, and determine path forward.



| WSJF Project List | Community Impact | Opportunity/ Risk | Time Criticality | Value | Job Duration | wsji |
|---|---------------------|----------------------|---------------------|-------|-----------------|------|
| 32. Access Eastside | 13 | 21 | 21 | 55 | 2 | 27.5 |
| 11. Small Cell Permitting Deployment and Process Improvements | 21 | 8 | 13 | 42 | 2 | 21.0 |
| 16. Community Wi-Fi at Libraries and Community Centers/Parks | 8 | 8 | 21 | 37 | 2 | 18.5 |
| 47. SJ Access Hotspot Distribution Program with AT&T | 13 | 21 | 21 | 55 | 3 | 18.3 |
| 28. Business Process Automation | 8 | 13 | 13 | 34 | 2 | 17.0 |
| 24. IT Infrastructure Modernization | 8 | 13 | 21 | 42 | 3 | 14.0 |
| 48. Website and Employee Portals | 21 | 5 | 8 | 34 | 3 | 11.3 |
| 7. Transportation Events Tracking (E-tracker) | 13 | 8 | 8 | 29 | 3 | 9.7 |
| 38. Multilingual Emergency Management Tools | 8 | 13 | 8 | 29 | 3 | 9.7 |
| 50. GIS Strategic Plan | 2 | 5 | 2 | 9 | 1 | 9.0 |
| 14. Building Energy Usage Monitoring | 1 | 5 | 2 | 8 | 1 | 8.0 |
| 30. Digital Inclusion Program Fund | 5 | 21 | 30 | 56 | 8 | 7.0 |
| 18. FirstNet Deployment | 8 | 13 | 13 | 34 | 5 | 6.8 |
| 5. Data Strategy | 3 | 5 | 5 | 13 | 2 | 6.5 |
| 2. Privacy Strategy | 3 | 21 | 8 | 32 | 5 | 6.4 |
| 43. Transportation Data Platform | 5 | 8 | 3 | 16 | 3 | 5.3 |
| 3. San Jose 311 | 13 | 5 | 8 | 26 | 5 | 5.2 |
| 12. LED Smart Controllers | 5 | 5 | 5 | 15 | 3 | 5.0 |
| 1. Development Services Transformation | 13 | 13 | 13 | 39 | 8 | 4.9 |
| 26. Business Tax System | 5 | 8 | 13 | 26 | 8 | 3.3 |
| 39. Real-Time Interpretation Tools for Limited and non-English Speakers | 8 | 5 | 3 | 16 | 5 | 3.2 |
| 49. Cybersecurity | 5 | 21 | 13 | 39 | 13 | 3.0 |

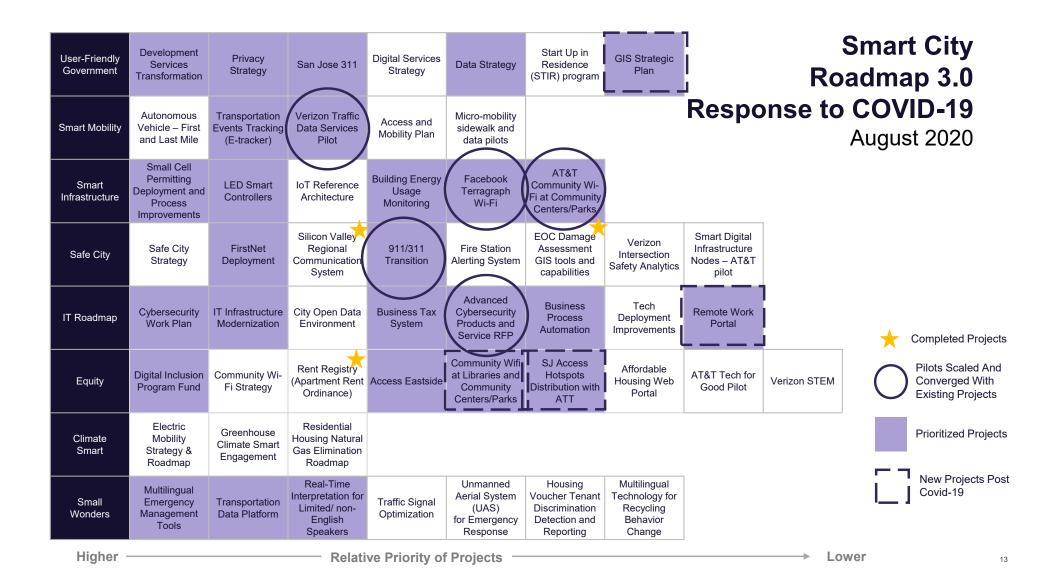
| User-Friendly Government | Development Services Transformation | Privacy Strategy | My San Jose | Digital Services Strategy | Data Strategy | Start Up in Residence (STIR) program | | | Roadmap 2.0 February 2020 |
|-----------------------------|---|--|---|--|--|---|--|--|--|
| Smart Mobility | Autonomous Vehicle – First and Last Mile | Transportation Events Tracking (E- tracker) | Verizon Traffic Data Services Pilot | Access and Mobility Plan | Micro-mobility sidewalk and data pilots | | | | |
| Smart Infrastructure | Small Cell Permitting Deployment and Process Improvements | LED Smart Controllers | IoT Reference Architecture | Building Energy Usage Monitoring | Facebook Terragraph Wi-Fi | AT&T Community Wi-Fi at Community Centers/Parks | | | |
| Safe City | Safe City Strategy | FirstNet Deployment | Silicon Valley Regional Communi- cation System | 911/311 Transition | Fire Station Alerting System | EOC Damage Assessment GIS tools and capabilities | Verizon Intersection Safety Analytics | Smart Digital Infrastructure Nodes – AT&T pilot | |
| IT Roadmap | Cybersecurity Work Plan | IT Infrastructure Modernization | City Open Data Environment | Business Tax System | Advanced Cybersecurity Products and Service RFP | Business Process Automation | Tech Deployment Improvements | | Legend Project Status |
| Equity | Digital Inclusion Program Fund | Community Wi-Fi Strategy | Rent Registry (Apartment Rent Ordinance) | Access Eastside | DAHLIA Affordable Housing Portal | AT&T Tech for Good Pilot | Verizon STEM | | Issues with Schedule, Budget, or Scope |
| Climate Smart | Electric Mobility Strategy & Roadmap | Greenhouse Climate Smart Engagement | Residential Housing Natural Gas Elimination Roadmap | | | | | | At Risk, Corrective Actions Needed On Hold |

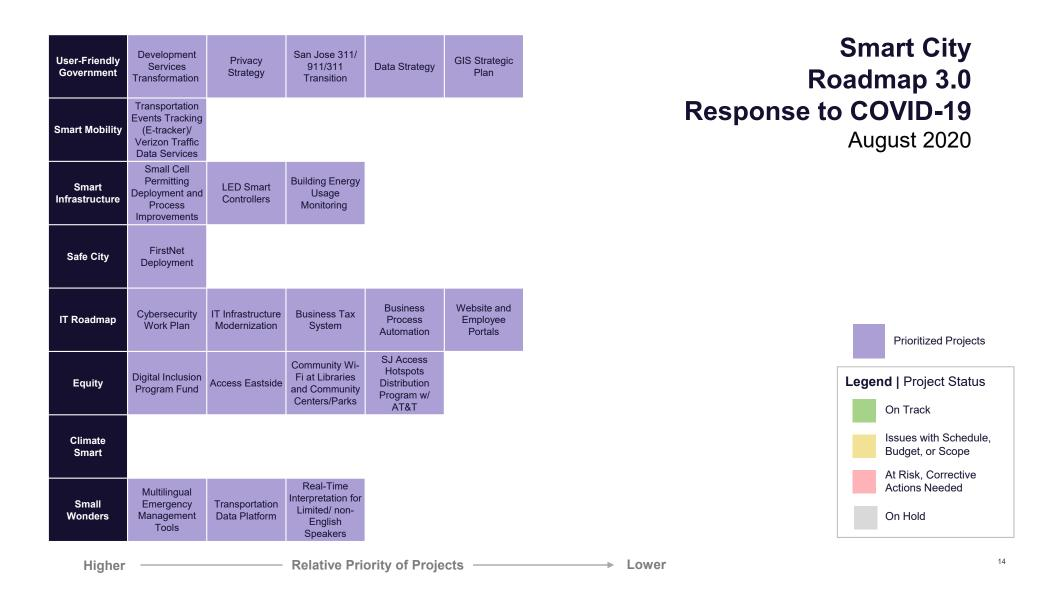
Prioritized Smart City .0 20

Higher ——

Relative Priority of Projects
Lower

12





(d) 1 – Smart City Roadmap Update

Smart Cities and Service Improvements Committee August 6, 2020

Rajani Nair, Assistant to the City Manager, Civic Innovation