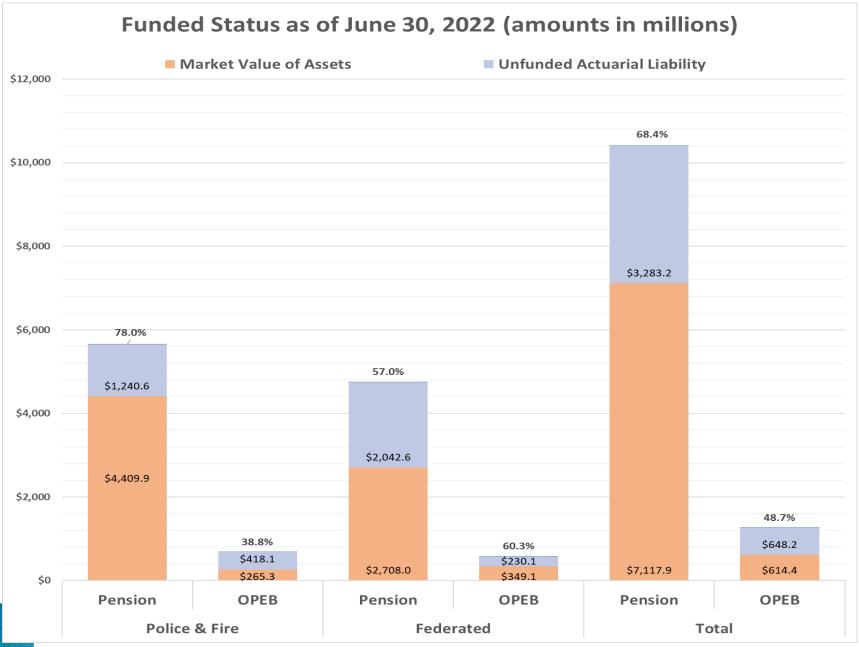
Actuarial Valuations as of June 30, 2022 Presentation to City Council

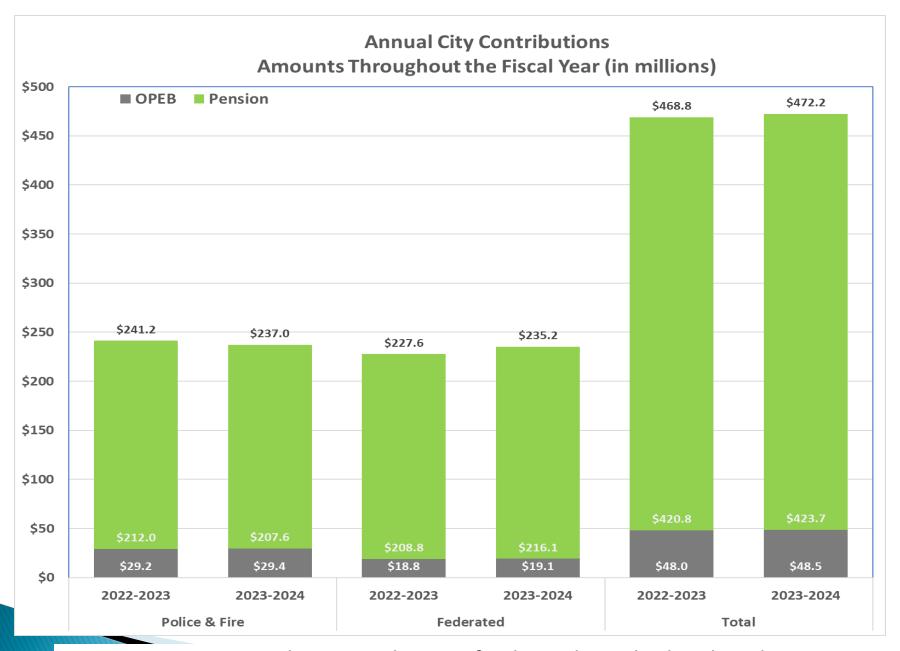
Federated City Employees' Retirement System Police & Fire Department Retirement Plan

April 4, 2023

Presented by: Roberto L. Peña



OPEB unfunded liability and funded percentage is for the explicit subsidy only



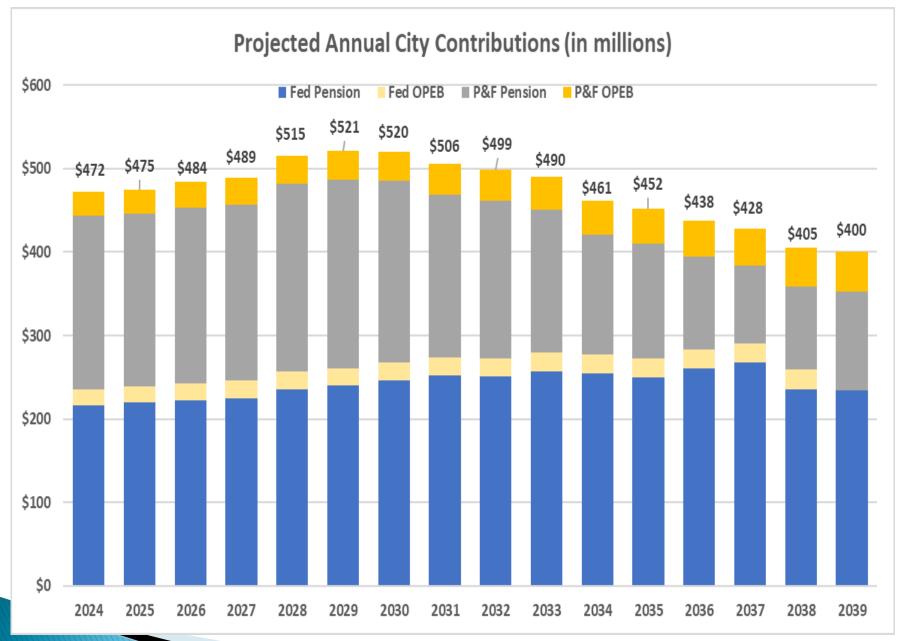
OPEB amounts are contributions to the Trust for the explicit subsidy only and assume the City contributes the actuarially determined amount which is in excess of the cap

Actuarial Value of Assets - Pension

Police and Fire										
Market Value of Assets					\$	4,409,869				
Earnings	2018	2019	2020	2021	2022	Total				
Actual	233,474	114,180	134,086	1,044,290	(294,550)	1,231,480				
Expected	230,741	241,113	247,714	251,043	319,110	1,289,721				
Gain or (Loss)	2,733	(126,933)	(113,628)	793,247	(613,660)	(58,241)				
Deferred %	0%	20%	40%	60%	80%					
Deferred Gain (Loss)	-	(25,387)	(45,451)	475,948	(490,928)	(85,818)				
Final Actuarial Value of Assets					\$	4,495,687				

Amounts in Thousands

Federated Programme Control of the C									
Market Value of Assets					\$	2,708,026			
Earnings	2018	2019	2020	2021	2022	Total			
Actual	117,493	76,855	90,909	698,607	(169,130)	814,734			
Expected	140,081	144,760	149,167	151,252	197,280	782,540			
Gain or (Loss)	(22,588)	(67,905)	(58,258)	547,355	(366,410)	32,194			
Deferred %	0%	20%	40%	60%	80%				
Deferred Gain (Loss)	-	(13,581)	(23,303)	328,413	(293,128)	(1,599)			
Final Actuarial Value of Assets					\$	2,709,625			



Actuarial Valuations as of June 30, 2022 Presentation to City Council

Federated City Employees' Retirement System Police & Fire Department Retirement Plan

April 4, 2023

Presented by: Roberto L. Peña