

### City Initiatives Roadmap: Digital Equity & Empowerment Program Status Report

Neighborhood Services & Education Committee December 8, 2022


Jill Bourne & Ann Grabowski

#### 2022 Equity Index Update

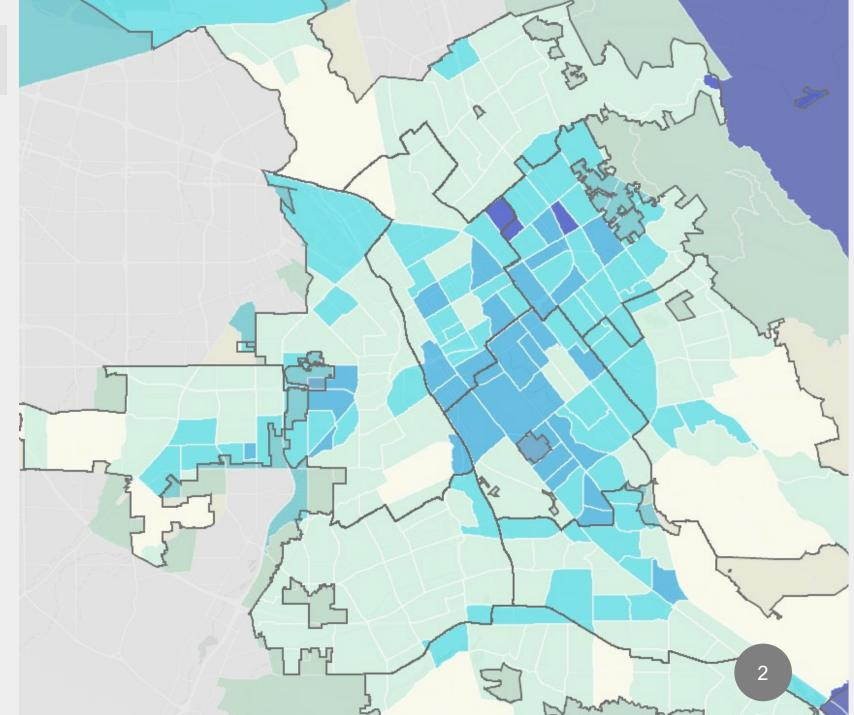
Priority Index is a ranking from 0 to 100 indicating the relative need within a census tract for digital access based on several criteria, including:

- Poverty rate (Below 200% FPL)
- Households without Broadband

A higher index value indicates a greater need or higher priority.



53% of City is very high and high priority (>50)



### Changing Trends in Connectivity

Household Indicators:	2017 5-Year Estimates*	2020 5-Year Estimates	Statistically Different?	_
Total Households	319,558	324,340	Yes	
No Internet Access – Unconnected	29,081	18,866	Yes	<
Cellular Data with No Other Internet Subscription – Under-connected	18,544	24,327	Yes	~
Dial-up with No Other Internet Subscription – Under-connected	1,532	523	Yes	<
No Computer	21,211	12,961	Yes	2
Smart Phone with No Other Computing Device	7,112	13,597	Yes	7

6 2022-2023 Workplan



8,031 Hotspots in Use



Community Wi-Fi 5 attendance areas operational (160k); 1 in construction (16.8k); 2 in pre-construction



2,225 Chromebooks & iPads in circulation to residents



Hotspots in circulation to residents



SJ311 Service Add

**Outreach Campaign** 


I	
I	

Updated Needs Assessment & Evaluation



Device	Quantity	Check- Out Rate	Funding Source
Hotspot - Unfiltered	4,090	99%	American Rescue Plan
Hotspot – Filtered	3,941	77%	Emergency Connectivity Fund
Wi-Fi Chromebook – Unfiltered	600	80%	General Fund (2021 purchases)
LTE Chromebook – Filtered	1,500	45%	Emergency Connectivity Fund
Wi-Fi iPads	120	100%	Grant Funded
Laptop Kits	35	100%	Grant Funded

8,031 filtered and unfiltered hotspots, and 2,255 computing devices available at Library branches





# SJ Access Community Wi-Fi Buildout schedule

ESUHSD Attendance Area	Procurement	Planning and Design	Construction Start	Open for Public Use
James Lick				
Overfelt				
Yerba Buena				
Independence				
Andrew P. Hill				
Oak Grove				Jan. 2023
Mt. Pleasant			Dec. 2022	March 2023
Silver Creek			Jan. 2023	April 2023



Network Name: SJ Access Free Wi-Fi Currently Serving: ~ 176,800 residents

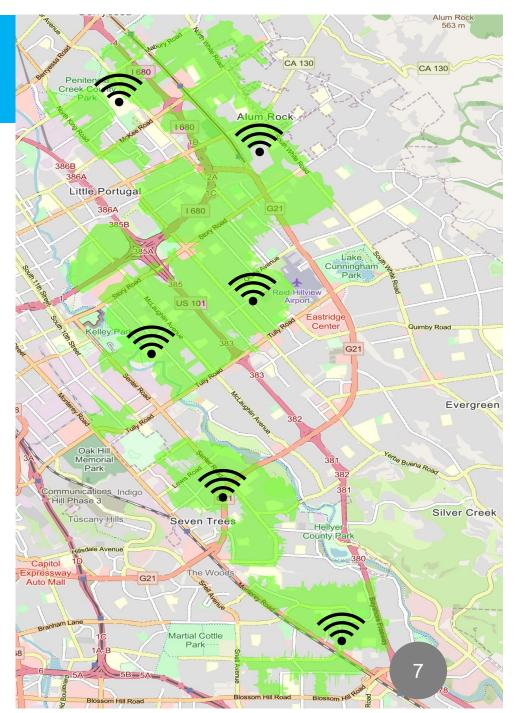
James Lick Overfelt Yerba Buena Independence Andrew P Hill Oak Grove Mt Pleasant Silver Creek

200 APs 200 Aps 200 APs 340 APs 200 APs 200 APs 243 APs 200 APs - 40,000 Households ~ 160,000 residents 40,000 Households ~ 160,000 residents ~ 160,000 residents

Current speed: up to 20 Mbps.

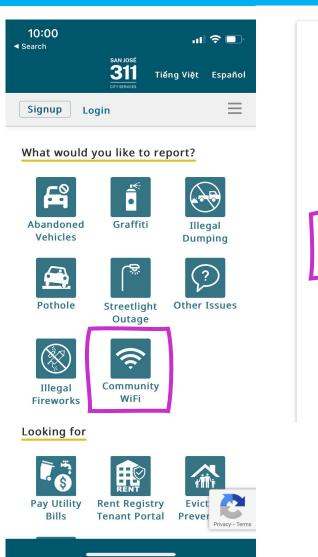
Currently scoping infrastructure changes to increase speeds to 100/100 Mbps, Citywide.

200 APs



## SJ Access – Outreach & Engagement









- Continue and finalize the Digital Equity and Broadband Strategy Assessment and Report
- 2023-2023 Budget Proposal to continue SJ Access
- Consideration of Federal and State Grants
  - <u>California Public Utilities Commission</u>
    - Local Agency Technical Assistance Grant (Infrastructure Design/Planning)
    - Broadband Equity, Access, and Deployment (Infrastructure)
  - <u>Federal Communications Commission</u>
    - Outreach and Enrollment:
      - Affordable Connectivity Program: National Competitive Outreach Grant Pilot
        Program
      - Affordable Connectivity Program: Your Home, Your Internet Grant Pilot
        Program
    - Devices & Service:
      - Emergency Connectivity Fund



### City Initiatives Roadmap: Digital Equity & Empowerment Program Status Report

Neighborhood Services & Education Committee December 8, 2022

Jill Bourne & Ann Grabowski