# MGPTF Strategic Plan The San José Youth Violence Prevention Strategy

**Neighborhood Services and Education Committee** 

**November 10, 2022** 

Presented by: Andrea Flores Shelton, Deputy Director Community Services Division

Mario Maciel, Division Manager Community Services Division

PARKS, RECREATION & NEIGHBORHOOD SERVICES

## 30 years - Our Values, Opportunities and Challenges

Continuum of Care – We reach kids where they are.

Vulnerabilities and Resilience...Risk and Protective Factors.

Government + Community...Relationships, the secret sauce.


Smart on crime.


Lessons Learned...

Working Upstream (policy) and Downstream (services)


Systems Impact People


Measure What Matters - Applied to people, it is hard.











Connecting the Dots: An Overview of the Links Among Multiple Forms of Violence



Centers for Disease
Control and Prevention
National Center for highly
Prevention and Control

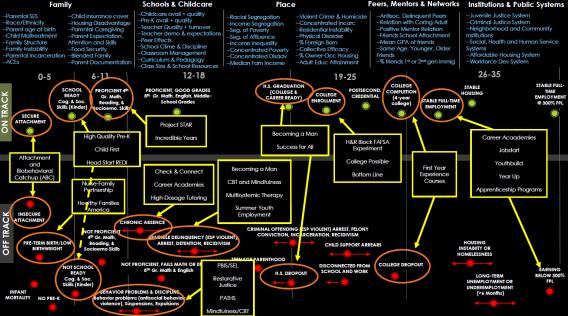


"Gang violence is connected to bullying is connected to school violence is connected to intimate partner violence is connected to child abuse is connected to elder abuse. It's all connected."



-Deborah Prothrow-Stith, MD, Adjunct Professor, Harvard School of Public Health

#### Life Course Framework



## **Adverse Community Experiences and Resilience**

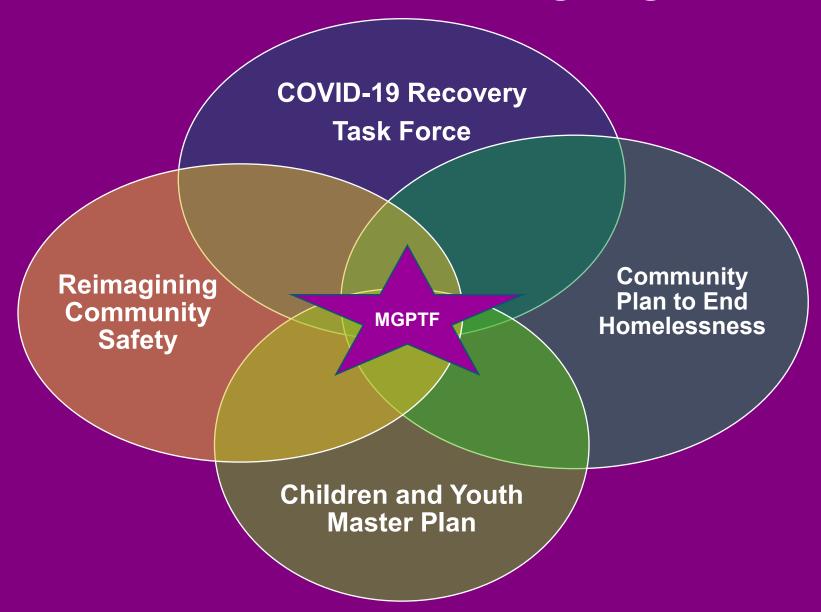
A FRAMEWORK FOR ADDRESSING AND PREVENTING COMMUNITY TRAUMA

KAISER PERMANENTE.

This paper was supported by a grant from Kaiser Permanente Northern California Community Renefit Program



## Change Initiatives – There is a LOT going on!



# What We Do Collectively!

**Society, Culture, History** 

Firearm Safe Storage, Gun Harm Reduction Ordinance, BEST Allocation, Suspension Policies, Cross Agency Services Team, Youth Employment (SJ Works)

Policy + Systems

PRNS: Project Hope, Graffiti Removal SJPD: Relational Policing

Probation: Neighborhood Safety Unit District Attorney: Community

Prosecutors, <u>Public</u> Defenders

Public Health: East San José PEACE Partnership

PRNS/Youth Intervention Services (YIS): Safe School Campus Initiative, Crime

& Violence Prevention Summit

SJPD: Crime Prevention Unit

Neighborhoods

Schools / Faith Based Groups

PRNS: Clean Slate, Trauma 2 Triumph, Female Intervention Team Crisis

**Response Protocol** 

BEST: Alum Rock Counseling, Bay Area Tutoring, Bill Wilson Center, Catholic

Charities, Center for Training and Careers, FLY, Girl Scouts, New Hope for

Youth, San Jose Jazz, Art of Yoga, Teen Success, Tenacious Group, Lijima,

Pacific Clinics (fka Uplift)

<u>District Attorney:</u> Parent Project <u>SJPD:</u> Intelligence-led Enforcement

Individuals + Families

## San José Youth Population

2020 Five-Year Estimates

1 in 4 San José residents are between the ages of 5 and 24

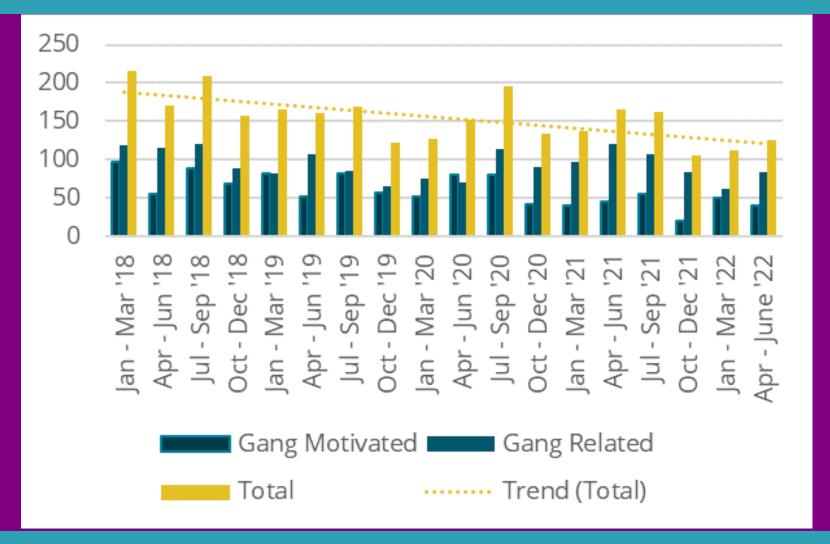
4,973 (2%) served through youth intervention and BEST services

17,872 people ages 5-24 (7%) live in Project Hope areas

255,240 people 5 to 24 years of age

1,029,409 people live in San José

# **Gang Motivated and Related Crimes**



## **32 Listening Sessions Completed**

- 9 Project Hope areas
- New Hope for Youth service areas
- C.A.S.T (Cross Agency Service Team)
- Racial Equity Action Leadership (REAL)
- Catholic Charities areas
- Youth Commission
- Interagency Committee
- LEAD Filipino

- 10 Youth Intervention service programs
- Fresh Lifelines for Youth YAC
- Bill Wilson Center
- Black Leadership Kitchen Cabinet
- La Raza Roundtable
- Ujima
- East San Jose PEACE Partnership
- MGPTF Technical Team

## Community Input

#### **ADULTS**

- Crime and violence
- Trash collection/littering/graffiti
- Basic needs and Cost of Living
- Homelessness
- Drugs and substance use
- Education
- Police
- Lack of programming and recreation
- Traffic safety

#### YOUTH

- Basic needs
- Crime/violence/harassment
- Substance use
- Homelessness
- Culture
- Mental health
- Police
- Lack of recreation
- Trash collection

## MGPTF 2025: Strategy + Outcomes



#### **Prevention**

We prevent youth violence by raising awareness, educating, and engaging youth with positive recreational, social and mental health services to increase protective factors at the individual, family, peer, & community levels.

Policy and systems changes can yield substantial benefits.



#### Intervention

We stop violence and provide youth with positive alternatives, opportunities and environments. For over 30 years the City, schools, partners and providers have intentionally served youth who are exhibiting higher risk factors and involved in violent behaviors.

Individual services plus neighborhood initiatives are key strategies.



# Diversion + Re-entry

We believe in relational policing efforts coupled with second chances and community-based approaches. Law enforcement and the justice system has a role in protecting the community from violent offenders. We reduce recidivism with opportunities which are required for successful transition and reintegration into the community after a young person is released from detention or incarceration.



### Healing

We believe race, place and history matters. Adverse childhood and community experiences contribute to poor outcomes and to the cycle of violence in families, neighborhoods, and institutions. Trauma-informed practices to disrupt interpersonal and institutional violence promotes healing.

#### **PROGRAM OUTCOMES**

- ✓ REDUCED INCIDENTS IN 82 SCHOOLS
- ✓ IMPROVED SCHOOL
  ATTENDANCE
- ✓ INCREASED JOB
  PLACEMENT
- ✓ REDUCED SUBSTANCE USE
- ✓ REDUCED JUSTICE INVOLVEMENT
- ✓ IMPROVED HOPEFULNESS, SENSE OF PURPOSE

## COMMUNITY-WIDE INDICATORS

- ✓ DECREASED YOUTH (10-24) VIOLENCE INCIDENTS, INJURY, & HOMICIDE
- ✓ DECREASED YOUTH (10-24) ARRESTS & RECIDIVISM
- ✓ IMPROVED PERCEPTIONS OF NEIGHBORHOOD SAFETY
- ✓ DECREASED CHRONIC ABSENTEEISM
- ✓ INCREASED ON TIME HIGH SCHOOL GRADUATION

By Age, Race, Location, Gender Identity, Disability (when possible)

### **MGPTF – Youth Violence Prevention Strategy**

Increase knowledge and protective factors in young people

Reduce youth risk factors in priority neighborhoods and schools



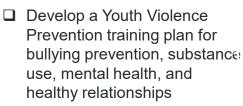
Divert from incarceration and reduce recidivism among young people ages 12-24



#### 2023 Y1 (Jan-Dec) OKRs

Advance Trauma-Informed,
Healing-Centered
Approaches





- □ Disseminate information in all City and County facilities on existing gun violence prevention and safety practices, ordinances
- Implement a multilingual campaign to raise awareness of publicly funded youth violence reduction programs

- □ Deliver expanded BEST Eligible Services including youth-driven, whole family, place-based strategies.
- ☐ Identify blocks with high rates of Youth Violence to pilot enhancements and focus on built environment resources 11
- → Conduct at least 3 additional youth-led, school safety initiatives such as Sandy Hook Promise (Total=6)

- ☐ House and employ at least 6
   young people released from
   Department of Juvenile Justice or
   County Probation
- □ Complete design of a communitylevel response for youth who have committed gun-related offenses
- □ Convene employment sector experts to place at least 15 high risk youth

- □ Report annually to Policy Team & community on program and community outcomes with a racial equity lens
- □ Increase the number of community voices, sectors and those with lived experience on the Policy Team
- ☐ Implement a joint pilot with County/Cross Agency Services Team & City/Youth Intervention Services in a Project Hope neighborhood

Integrate and align future recommendations from Council related to Reimagining Community Safety and Children and Youth Master Plan

## **Strategic Work Plan Process**



# MGPTF Strategic Plan The San José Youth Violence Prevention Strategy

**Neighborhood Services and Education Committee** 

**November 10, 2022** 

Presented by: Andrea Flores Shelton, Deputy Director Community Services Division

Mario Maciel, Division Manager Community Services Division

PARKS, RECREATION & NEIGHBORHOOD SERVICES